

# **BUSINESS PREVIEW**





EMAS FINTECH is a leading Company with elites and professional teams that has established across various countries including Malaysia, Singapore, Thailand, Vietnam, Taiwan, China, Japan, Korea, United States, Canada, Greece, Hong Kong, India, Indonesia, and many more.



EMAS has destructive and innovative technologies that aim to provide the latest pairing methodology to optimize personal finance by generating small but consistent interests. Our proprietary Intelligent Calculation System (ICS) and complete guidance ensure our investors a profitable venture to the world of digital currency.

We also collaborate and link our system with the world's top 3 digital currency exchange platform which is Binance, Liquid, and Kraken. These collaborations guarantee us to deliver the best and most precise rates to our investors for bringing optimum price improvements on every trades.

By joining our journey, investors can enjoy significant growth in financial status with speed, accuracy, and voraciousness. Join EMAS now, make your investment easy!



# Vision

To be the top international financial enterprise that embraces never-ending health and passion

# **Mission**

- To build the most valuable asset that can guarantee profits for all investors
- To build the safest investment system in the world
- 3. To construct a win-win platform for our clients, the community, and ourselves



# Value

- 1. **People:** We value people above all others, which is why we offer different packages of services to different age groups from young to elder, from junior to seniors
- 2. Products: We strive to deliver the most exclusive service to you with our proprietary ICS, a digital currency calculation system constant evolving that brings you ever-lasting interest
- **3. Place:** We prized ourselves for being able to deliver digital currency guidance no matter where you are. Regardless of on social medias or physical service centres, we are everywhere ready to help
- 4. **Progress:** Adaption and improvement are essential to gain a upper-hand in the world of financial technology. This is why we are constantly upgrading our ICS's feature to satisfy the needs of our expanding community
- 5. Principle: It is our obligation to assist people to transform their lifestyle and achieve financial success





### JASON K. CEO of EMAS FINTECH

Jason is a talented Malaysia-born financial who has achieved brilliant results in banking and finance industries for the past 10 years.

Jason has conducted multiple financing plans for more than 50 general and listed companies in his career. He is also the cofounder of the proprietary Intelligent Calculation System (ICS) of EMAS, the latest pairing methodology that generates the best interest in digital currency investment.





# **GRADIENT LOK**

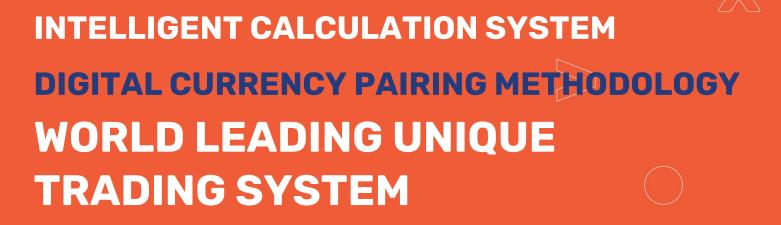
### **CMO of EMAS FINTECH**

Gradient is a professional investor with decades of experience in gold, foreign exchange, and digital currency. He is named as the Gold Master due to his successful investments in real gold and gold index trading.

Gradient's success and good reputation has also made several listed company to appoint him as their Financial Advisor. He is also the Marketing Director for many notable investment projects and has a total turnover that exceeds 1 Billion USD.









# Joint-Development & Strategic Partnership



(left) C.E.O. of Neurogine **Owen Chen** 

(right) C.E.O. of Emas Fintech Jason Kellady



www.emasfintech.com

Emas Fintech | Make Investment Easy









# We Don't BULLSHIT, We Deliver PROMISE!

EMAS FINTECH

Emas Fintech | Make Investment Easy





LICENCE TO CARRY ON LABUAN MONEY-BROKING BUSINESS

In exercise of the powers conferred by Section 92(3) of the Labuan Financial Services and Securities Act 2010, the Labuan Financial Services Authority hereby grants a licence to

#### NEUROGINE CAPITAL (L) LTD LICENCE NO. : MB/19/0033

to carry on moncy-broking business as defined under Section 86 of the same Act in, from or through the Federal Territory of Labuan, Malaysia subject to the conditions specified overleaf.

Dated the 27th day of May 2019

DANIAL MAH ABDULLAH Director General Labuan Financial Services Authority Federal Territory of Labuan Malaysia

# Licensed & GOVERNED

(LABUAN INTERNATIONAL BUSINESS AND FINANCIAL CENTRE)





### **GLOBAL EXCLUSIVE MARKETING & TRADING PARTNER**



### We present you the




### **Intelligent Calculation System**

ICS is the world-leading pairing methodology Intelligent Calculation System (ICS).

A Matrix algorithm that envelopes years of expertise and observation in digital currency to deliver optimum returns.





#### Emas Fintech | Make Investment Easy



### **m**kraken

June 18, 2020

To Whom It May Concern,

#### LETTER OF GOOD STANDING

Payward Inc., doing business as Kraken, confirms that Neurogine Capital (L) Ltd holds a verified corporate account with Kraken under the Public Account ID: 7722

Registration Date: 12-13-19 06:15 UTC

As of the date of this letter, the client's account is in good standing with Kraken.

Further to this, this client's account also conforms to and respects the practices and policies within our Terms Of Service (https://www.kraken.com/en-us/legal).

This letter is being provided upon the client's request without any liability, however arising, on the part of Kraken, its officers, directors, employees, and affiliates.

Best regards,

Tim Barrow

Account Management | Kraken tim@kraken.com www.kraken.com

# **M**Kraken

## Letter of GOOD STANDING

You acknowledge that (i) you are solely responsible for distributing, safekeeping, and protecting this letter and that (ii) Kraken is not responsible (nor will be held lable) in any way for how the information in this letter will be used by you or any other thirdparty you share it with.

@ 2011 - 2020 Payward, Inc.



# We're connected with the top DIGITAL CURRENCY EXCHANGE









#### **Cryptocurrency Exchange RANKING** Top 100 Cryptocurrency Exchanges by Trade Volume $(\mathcal{M})$ CoinMarketCap USD -Cryptocurrencies -Exchanges Watchlist Web Traffic Factor @ Avg. Liquidity @ Volume (24h) No. Markets Change (24h) Rank Name Vol. Graph (7d) Launched 1000 599 -38.02% Jul 2017 Binance 442 \$2,799,283,583 A Huobi Global 752 551 -39.93% 2 Sep 2013 512 \$2,409,092,686 Coinbase Pro -57.14% May 2014 3 972 404 \$112,064,510 63 M Kraken -49.72% Jul 2011 856 368 \$103,035,412 155 🔼 Liquid 573 217 \$95,872,797 126 -56.85% Jan 2014

# 50k pairings in

**5S** 



Emas Fintech | Make Investment Easy





# FOW THE BANK MAKES MONEY?



### **DIRECT PAIR**

MYR 4,330,205.73 Buy 4.265 Sell 4.330





### How the system **OPERATES**

| Tabular F | Response JSON Re | esponse   |                |            |                         |
|-----------|------------------|-----------|----------------|------------|-------------------------|
| Leg       | Venue            | Direction | Size           | Asset Pair | Estimated Fill          |
| 1         | liquid           | buy       | 18.22760978    | ETH/USD    | 0.021678169796628552    |
| 2         | binance          | buy       | 6123.86        | MTL/ETH    | 57663.91582909734       |
| 3         | binance          | sell      | 6128           | MTL/BTC    | 2378660.37325715        |
| 4         | binance          | buy       | 2424           | NULS/ETH   | 23943.65654602679       |
| 5         | binance          | sell      | 2426           | NULS/BTC   | 1129412.2028658951      |
| 6         | binance          | buy       | 15.02          | WAVES/ETH  | 0.006533                |
| 7         | binance          | sell      | 15.03          | WAVES/BTC  | 0.0001352               |
| 8         | liquid           | buy       | 43409.08274369 | XRP/USD    | 51.27133312391809       |
| 9         | binance          | sell      | 43430.7        | XRP/USDT   | 51.519686076003495      |
| 10        | binance          | buy       | 656252.562214  | BTC/USDT   | 0.000015238035743833061 |



# The Benefits of > Speed > Voraciousness > Accuracy

Emas Fintech | Make Investment Easy



## The Benefits of **ICS**

| Bought                                  | 1.55162535604875       | BTC                         |             |
|---|------------------------|-----------------------------|-------------|
| Bought                                  | 1.55102555004075       | ыс                          |             |
| Filled At (incl. fees)                  | 0.00015511690194445137 | USD/BTC (actual)            |             |
|   | 6446.750724547787      | BTC/USD (inverted)          |             |
| Market Price                            | 0.00014884850794255638 | USD/BTC (actual)            |             |
|   | 6718.24                | BTC/USD (inverted)          |             |
| Slippage (incl. fees)                   | 421.13                 | bps                         |             |
| Best Native Fill (incl. fees)           | 0.00014860521004064937 | USD/BTC @ liquid (actual)   | — 1.486 BTC |
|   | 6729.2391681722365     | BTC/USD @ liquid (inverted) |             |
| Worst Native Fill (incl. fees)          | 0                      | USD/BTC @ kraken (actual)   |             |
|   | 0                      | BTC/USD @ kraken (inverted) |             |
| Price Improvement vs Best (incl. fees)  | 438.19                 | bps vs liquid               | — Profit    |
| Price Improvement vs Worst (incl. fees) | 0.00                   | bps vs kraken               | FIUIL       |
| Timings                                 |                        |                             | 4.3819%     |
| Route                                   | 17.42                  | ms                          |             |
| Analytics                               | 2.68                   | ms                          |             |
| Roundtrip                               | 27271                  | ms                          |             |



## **PROFIT OF MAY 2020**

| • |    |            |         |     |
|---|----|------------|---------|-----|
| • |    | Date       | Profit  |     |
| • | 1  | 01.05.2020 | 2.4702% |     |
|   | 2  | 04.05.2020 | 1.9624% |     |
|   | 3  | 08.05.2020 | 2.7285% |     |
|   | 4  | 12.05.2020 | 1.2685% |     |
|   | 5  | 18.05.2020 | 1.5418% |     |
|   | 6  | 20.05.2020 | 1.1948% | Τα  |
|   | 7  | 22.05.2020 | 1.3274% | Pr  |
|   | 8  | 25.05.2020 | 1.2780% | 15. |
|   | 9  | 27.05.2020 | 1.0722% |     |
|   | 10 | 28.05.2020 | 0.9325% |     |



Total Profit 15.7736%



# **PROFIT OF JUNE 2020**

| • |   |            |         |   |
|---|---|------------|---------|---|
| • |   | Date       | Profit  |   |
|   | 1 | 01.06.2020 | 2.6027% | $\sum$                                    |
|   | 2 | 04.06.2020 | 1.7177% |   |
|   | 3 | 09.06.2020 | 1.8748% |   |
|   | 4 | 10.06.2020 | 2.6694% |   |
|   | 5 | 15.06.2020 | 1.8499% | <b>Total</b><br><b>Profit</b><br>17.7355% |
|   | 6 | 19.06.2020 | 1.9094% |   |
|   | 7 | 23.06.2020 | 1.8055% |   |
|   | 8 | 26.06.2020 | 1.8554% |   |
|   | 9 | 30.06.2020 | 1.4507% |   |
|   |   |            |         |   |



# **PROFIT OF JULY 2020**

| • |   | Date       | Profit  |           |
|---|---|------------|---------|-----------|
|   | 1 | 02.07.2020 | 2.3783% | $\langle$ |
|   | 2 | 07.07.2020 | 2.8768% |           |
|   | 3 | 10.07.2020 | 2.3535% |           |
|   | 4 | 15.07.2020 | 1.8348% |           |
|   | 5 | 20.07.2020 | 1.9507% |           |
|   | 6 | 23.07.2020 | 4.0170% | Total     |
|   | 7 | 26.07.2020 | 3.2893% | Profit    |
|   | 8 | 30.07.2020 | 1.4262% | 21.6736%  |
|   | 9 | 31.07.2020 | 1.5460% | 21.0750/6 |
|   |   |            |         |           |



# **PROFIT OF AUGUST 2020**

|  |   | Date       | Profit  |
|--|---|------------|---------|
|  | 1 | 05.08.2020 | 1.5363% |
|  | 2 | 07.08.2020 | 1.3602% |
|  | 3 | 11.08.2020 | 1.7571% |
|  | 4 | 14.08.2020 | 3.0118% |
|  |   |            |         |



Total Profit 7.6654%

•

•



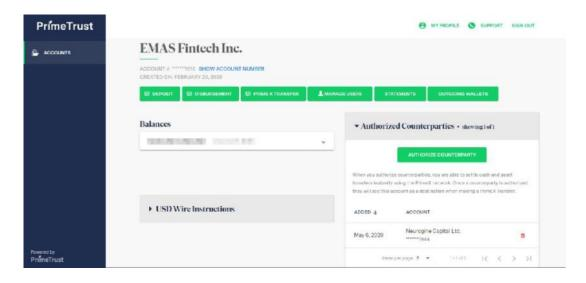
# Investment Capital Custodian Account PrimeTrust

# World Bank recognized CUSTODIAN AND TRUSTEE Services Provider

Emas Fintech | Make Investment Easy



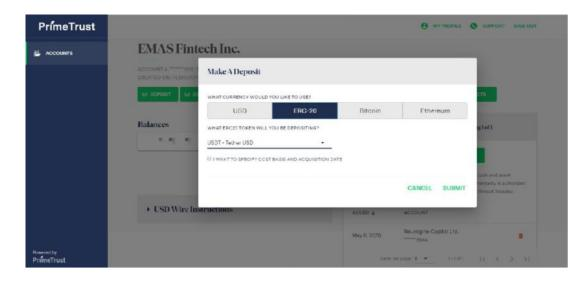
### **Investment Capital Custodian Account**



Emas Fintech Custodian Account



### **Investment Capital Custodian Account**



# USDT Depository



## **INVESTMENT FLOW**





# WITHDRAWAL IN 24 HOURS





# MAKE INVESTMENT EASY